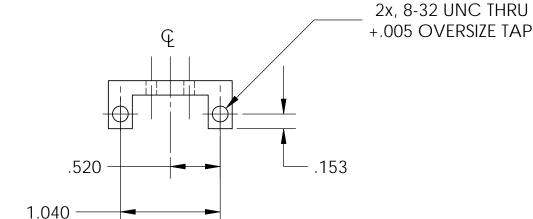
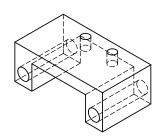
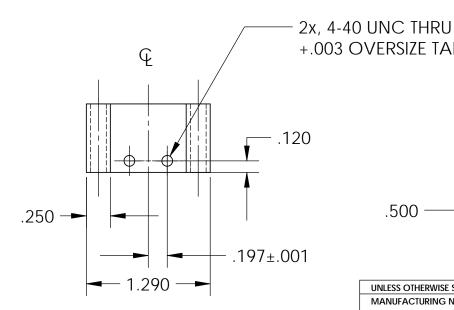
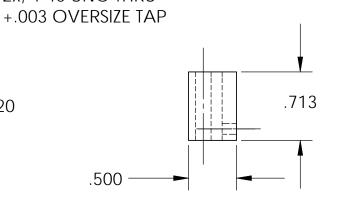
REV.	DATE	DCN#	DRAWING TREE #
Α	28 MAR 2008	E080113-00	
v1	21 APRIL 2009	E0900107-v1	









**UNLESS OTHERWISE SPECIFIED:** 

1. DO NOT SCALE FROM DRAWING. 2. REMOVE ALL SHARP EDGES, R.02 MAX.

AND FREE OF SULFUR, CHLORINE AND SILICONE.

(4) SCRIBE, ENGRAVE OR MECHANICALLY STAMP

REVISION ON NOTED SURFACE OF PART

ARTICLE AND PROCEED CONSECUTIVELY.

USE .12" HIGH CHARACTERS, UNLESS THE SIZE OF THE PART DICTATES SMALL CHARACTERS. A VIBRATORY TOOL MAY BE USED. EXAMPLE:

FOLLOWED ON THE NEXT LINE WITH A

THREE DIGIT SERIAL NUMBER. SERIAL NUMBERS START AT 001 FOR THE FIRST

DRAWING (NO INKS OR DYES) PART NUMBER,

MANUFACTURING NOTES:

D070030-v1 S/N 001

