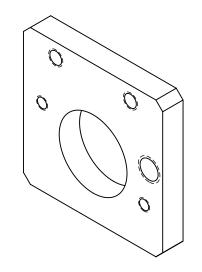
NOTES CONTINUED:

SCRIBE, ENGRAVE, OR MECHANICALLY STAMP
(NO INKS OR DYES) DRAWING PART NUMBER,
REVISION (AND VARIANT OR "TYPE" IF APPLICABLE)
ON NOTED SURFACE OF PART FOLLOWED ON THE
NEXT LINE WITH A THREE DIGIT SERIAL NUMBER.
SERIAL NUMBERS START AT 101 FOR THE FIRST
ARTICLE AND PROCEED CONSECUTIVELY. USE
MINIMUM 0.12" HIGH CHARACTERS, UNLESS THE
SIZE OF THE PART DICTATES SMALLER CHARACTERS.
A VIBRATORY TOOL MAY BE USED.
EXAMPLE: DXXXXXXX-VY, TYPE-XX, S/N XXX

6. APPROXIMATE WEIGHT = 0.093 LB.
7. MACHINE ALL SURFACES TO REMOVE OXIDES AND MILL FINISH,
USE OF ABRASIVE REMOVAL TECHNIQUES IS NOT ALLOWED.
8. ALL PARTS SHALL BE MANUFACTURED IN ACCORDANCE
WITH LIGO SPECIFICATION E0900364.

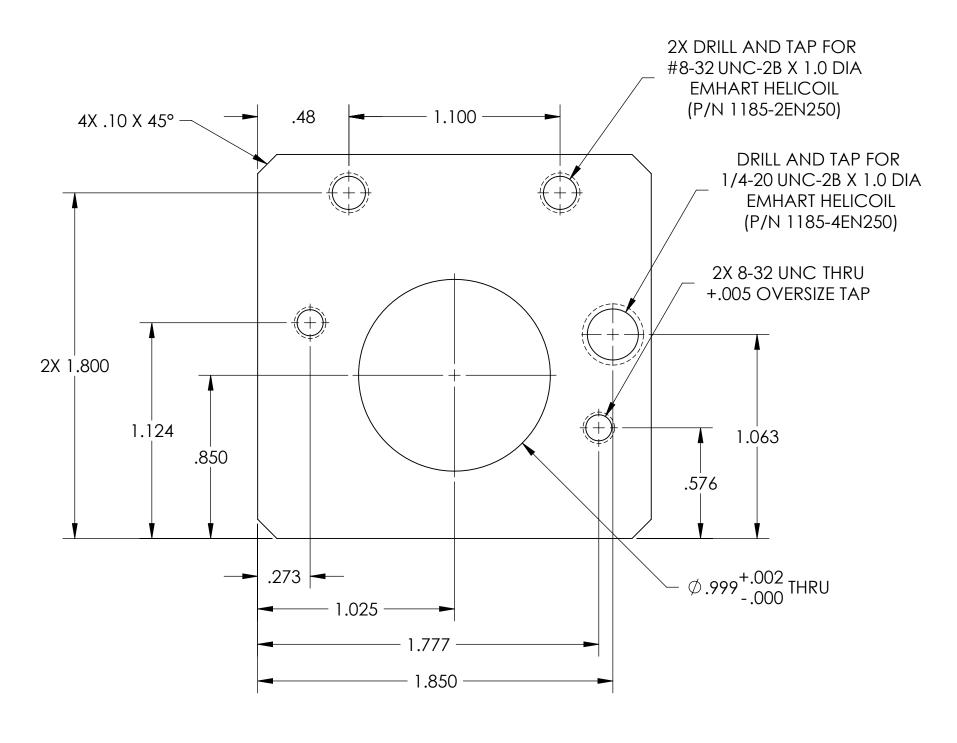
5

REV.	DATE	DCN#	DRAWING TREE #				
<b>v</b> 1	16 JUN 2010	E0900505	E0900353				
-	-	_	_				
_	_	_	_				

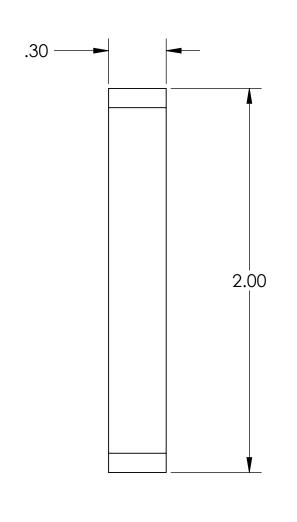


3

ISOMETRIC VIEW



2.05



	NOTES AND TOLERANCES: (UNLESS OTHERWISE SPECIFIED)			<i>フ</i> ノノ	_ CALIFORNIA INSTITUTE OF TECHNOLOGY		PART NAME								
Α		1. INTERPRET DRAWING PER ASME Y14.5-1994. 2. REMOVE ALL SHARP EDGES, R.02 MIN.			LIGO MASSACHUSETTS INSTITUTE OF TECHNOLOGY			AOSEM ALIGNMENT BRACKET, INTER. MASS							
		3. DO NOT SCALE FROM DRAWING. 4. ALL MACHINING FLUIDS MUST BE FULLY SYNTHETIC,	FIIIIY WATER SOL	IIRLE SYSTEM		SUB-SYSTEM	DESIGNER	B. MOORE	06 OCT 2009	SIZE DWG. N	Ю.		REV.		
		AND FREE OF SULFUR, SILICONE, AND CHLORINE.	TOLLT WATER SOL	A	DVANCED LIGO	SUS	DRAFTER	B. MOORE	03 MAY 2010		D090	72414	\ \v1		
		MATERIAL	FINISH	NEXT ASSY	D0901924		CHECKER	M. MEYER	04 MAY 2010				"		
	ANGULAR ± 0.5°	6061-T6 AI	32 μi	inch			APPROVAL			SCALE: 2:1	PROJECTION:	$\oplus$	SHEET 1 OF 1		

5