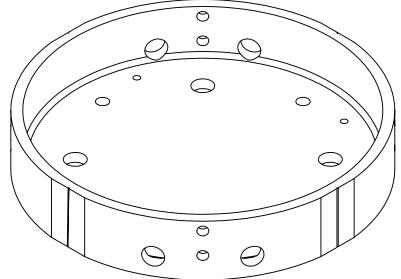
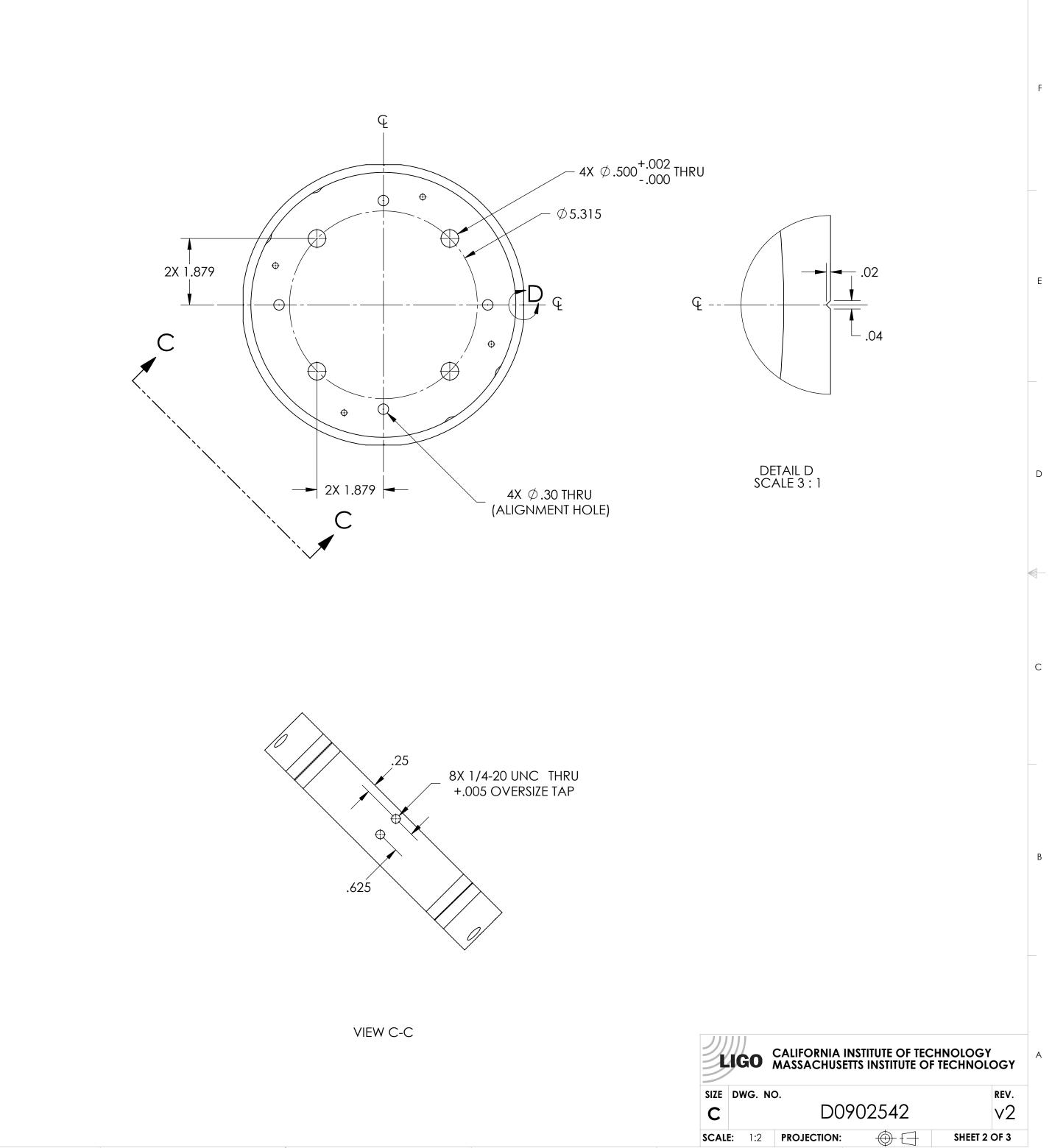


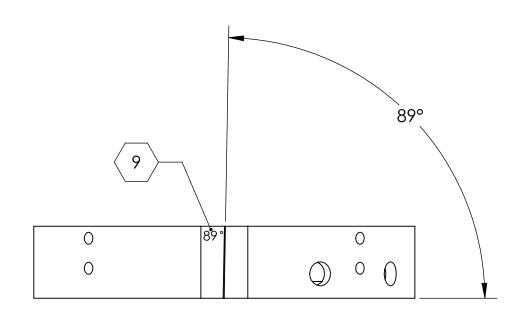
D0902542\_AdvLIGO\_SUS\_HSTS\_Magnet Placement Fixture Ring, PART PDM REV: X-002, DRAWING PDM REV: X-000

	3	2	1	
REV.	DATE	DCN #	DRAWING TREE #	
v1	01 MAR 2011	E0900502	E0900353	
v2	27 OCT 2011	E1101059	E0900353	
-	-	-	-	



E OF TECHNOLOGY ITUTE OF TECHNOLOGY		PART NAME								
		2 Y	MAGNET PLACEMENT RING, HSTS							
_	SUB-SYSTEM	DESIGNER	M. MEYER	30 OCT 2009	SIZE	DWG. N	О.		REV.	
0	SUS	DRAFTER	B. MOORE	15 NOV 2011	C			)2542	v2	,
~ -		CHECKER	D. BRIDGES	17 NOV 2011				JZJ4Z	٧Z	•
27		APPROVAL			SCAL	<b>E:</b> 1:2	PROJECTION:	$\oplus$	SHEET 1 OF 3	
4			3	·		2		1		





F

Е

D

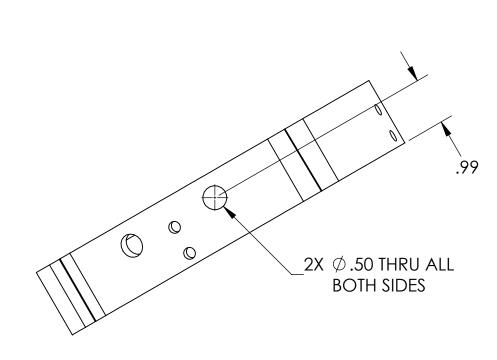
С





LEFT AND RIGHT VIEW

D0902542\_AdvLIGO\_SUS\_HSTS\_Magnet Placement Fixture Ring, PART PDM REV: X-002, DRAWING PDM REV: X-000



7

6

5

8

F

Е

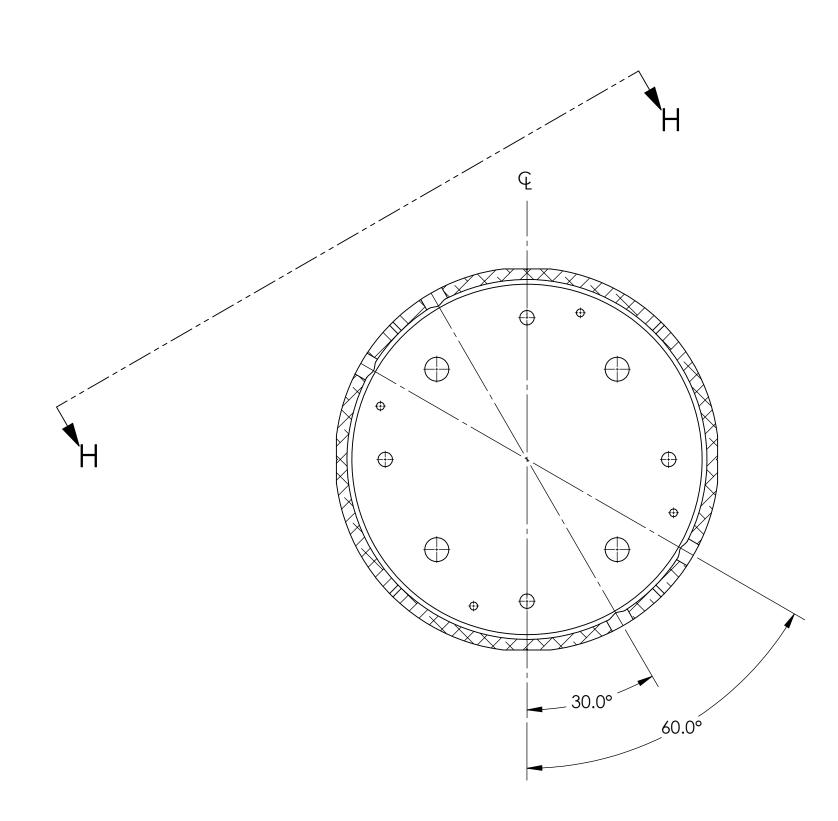
D

С

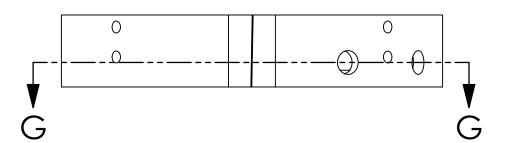
R

А

VIEW H-H



4



4

6

5

SECTION G-G

LIGO CALIFORNIA INSTITUTE OF TECHNOLOGY MASSACHUSETTS INSTITUTE OF TECHNOLOGY							
SIZE	dwg. no. Rev. D0902542 V2						
SCALE:	1:2	PROJECTION:	$\oplus$	SHEET 3 OF 3			
	2			1			

1

F

Е

D

С

2

3