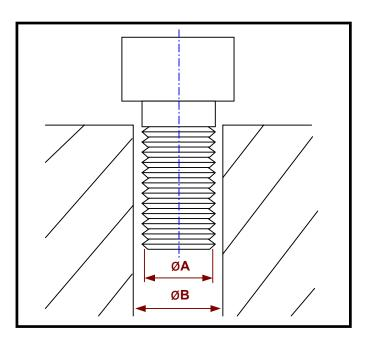
T030118-01-D

Guide for Specification of Imperial Bolts, Threads and Hole Fits in Advanced LIGO Parts

Metric Equivalents to Imperial Bolts and Through Hole Specification



This document serves as a reference guide when adding clearance holes on parts drawn up in Solidworks or other associated CAD packages.

During the development of the Mode Cleaner Controls Prototype the close-fit hole specification and drill sizes, shown in the table below, were used. Where tight positional tolerances were required, a hole-to-hole tolerance of +/-0.001inch was commonly specified. A good example of this can be seen in the upper blade drawings (D020205).

For further information on coaxial and concentric tolerancing of holes, refer to ASME Y14.5M-1994 or equivalent.

Where possible, to avoid unneeded additional cost of tight tolerance machining, the Free or Normal-fit specification (again, shown in the table below) should be used. In this situation a hole-to hole tolerance of +/-0.005 will be adequate.

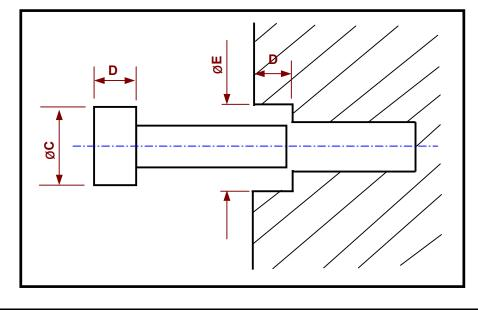
Whilst working in metric units, typing 'in' after a dimension will trigger SolidWorks to automatically calculate the metric equivalent of an inch dimension. e.g. for a close-fit hole specification for a #4-40 bolt, typing '0.1285in' will give you a metric dimension of '3.2639mm'

NOTE ** - In compiling this document, the term 'close-fit' has been found to be used very loosely with some references implying close-fits greater than those shown.

Imperial Size	Approx. Metric Equivalent	Actual Diameter [inches]	Actual Diameter [mm]	Close-fit hole ** spec. [in]	Drill Size	Alternativ		e Specificati se and Free					een	Free-fit hole spec. [in]	Drill Size	Normal-fit hole spec. [in]	Drill Size
		ØA		ØB — · · — · · — · · — · · — · · — · · — · · — · · →													
#2-56	M2	0.086	2.1844	0.0890	43	0.0935	42	0.0938	3/32	-	-	-	-	0.0960	41	0.1065	36
#4-40	M3	0.112	2.8448	0.1160	32	0.1200	31	0.1250	1/8	-	-	-	-	0.1285	30	0.136	29
#6-32	M3.5	0.125	3.175	0.1285	30	0.1360	29	0.1406	9/64	0.1440	27	0.1470	26	0.1495	25	0.1695	18
#8-32	M4	0.164	4.1656	0.1695	18	0.1719	11/64	0.1730	17	-	-	-	-	0.1770	16	0.1935	10
#10-24	M5	0.19	4.826	0.1935	10	0.1960	9	0.1990	8	-	-	-	-	0.2010	7	0.221	2
#1/4-20	M6	0.25	6.35	0.2570	F	0.2610	G	0.2656	17/64	-	-	-	-	0.2660	H	0.2812	9/32
#5/16-18	M8	0.3125	7.9375	0.3230	P	0.3281	21/64	-	-	-	-	-	-	0.3320	Q	0.3438	<u>11/32</u>
#3/8-16	M10	0.375	9.525	0.3860	W	0.3906	25/64	-	-	-	-	-	-	0.3970	Х	0.4062	<mark>13/32</mark>
#1/2-13	M12	0.5	12.7	0.5156	<mark>33/64</mark>	-	-	-	-	-	-	-	-	0.5312	<mark>17/32</mark>	0.5312	17/32

Additional Information for Countersink Holes, etc.

Imperial Size	Max. Bolt Head Dia. (in.)	Max. Bolt Head Height (in.)	Typical C'Bore Dia. (in.)
	ØC	D	ØE
#2-56	0.140	0.086	0.188
#4-40	0.183	0.112	0.219
#6-32	0.226	0.138	0.281
#8-32	0.270	0.164	0.313
#10-24	0.313	0.190	0.375
#1/4-20	0.375	0.250	0.438
#5/16-18	0.409	0.313	0.531
#3/8-16	0.562	0.375	0.625
#1/2-13	0.750	0.500	0.813




INCH/METRIC TAP DRILL SIZES & DECIMAL EQUIVALENTS

THE L.S. STARRETT COMPANY / WORLD'S GREATEST TOOLMAKERS / ATHOL, MASSACHUSETTS 01331, U.S.A. Stockpreets PRECISICN TOOLS PRECISICN TOOLS AND TARE DEDLL SIZES	THE LS. STARRETT COMPANY / WORLD'S GREATESY TOOLMAKERS / ATHOL MASSACHUSETTS 01331, U.S.A Storpetto PRECISION TOOLS DECIMAL EQUIVALENTS AND TAP DRILL SIZES
DECIMAL EQUIVALENTS AND TAP DRILL SIZES	CONTINUED FROM REVERSE SIDE
FRACTION OR DRILL SIZE DECIMAL TAP SIZE FRACTION OR DRILL SIZE DECIMAL TAP SIZE	EBACTION OF DRILL SIZE DECIMAL TAP SIZE FRACTION OF DRILL SIZE DECIMAL TAP SIZE

REFERENCES:

1 Starrett Precision Tools; www.starrett.com; Inch/Metric Tap Drill Sizes & Decimal Equivalents; Free reference Card (as shown in



picture, left); Catalogue item number 1317. Note that all above decimal hole diameters have corresponding fractions or drill sizes.

- 2 Tapping and Clearance Hole Information, www.stanford.edu/~jwodin/holes.html
- 3 Unbrako Engineering Guide (Inch & Metric), Through Hole Preperation;

www.spstech.com/unbrako/htm/unbrakodl.html

4 ASME Y14.5M-1994 Dimensioning and Tolerancing,