Seismic Measurements at LLO

LIGO-G010134-00-Z

- Dick Greenwood
- Neven Simicevic
- Clay Westbrook
- Mark Coles
- Szabi Marka
- Anthony Stonaker, Amanda Carpenter,
 Gabriel Hebert, Warren's students

Ongoing Activities at LaTech and LLO

- Analysis of old data taken with PASSCAL Guralp CMG-3ESP Seismometers in "microseismic" configuration
- 40 seismometer vaults designed and constructed for gravity gradient studies
- 8 Guralp 40T Seismometers obtained from PASSCAL for gravity gradient studies

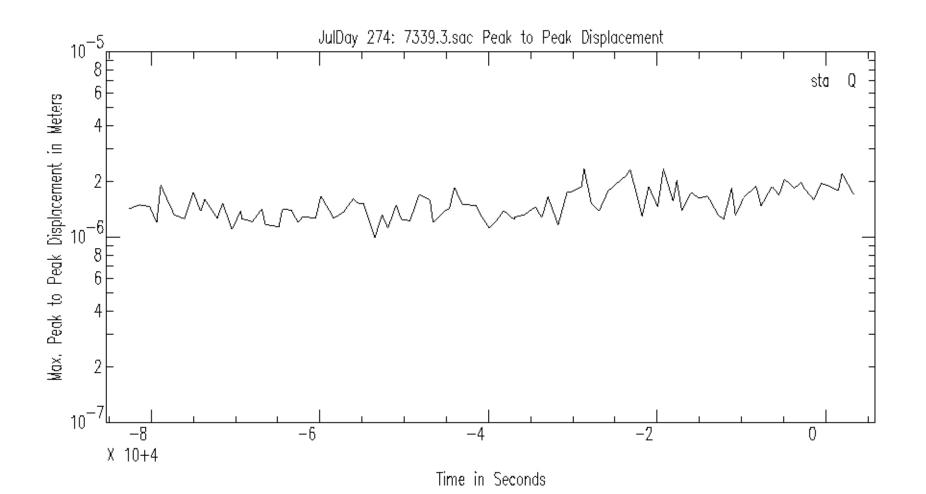
Ongoing Activities at LaTech and LLO (continued)

- Analyze the new 40T data applicable to E3?
- Plan our future measurements in the 40 vault array

Bandpass .05 - .2 (Micro_Seismic)

Oct. 1, 1999 "Quiet Data"

LVEA East - West Direction

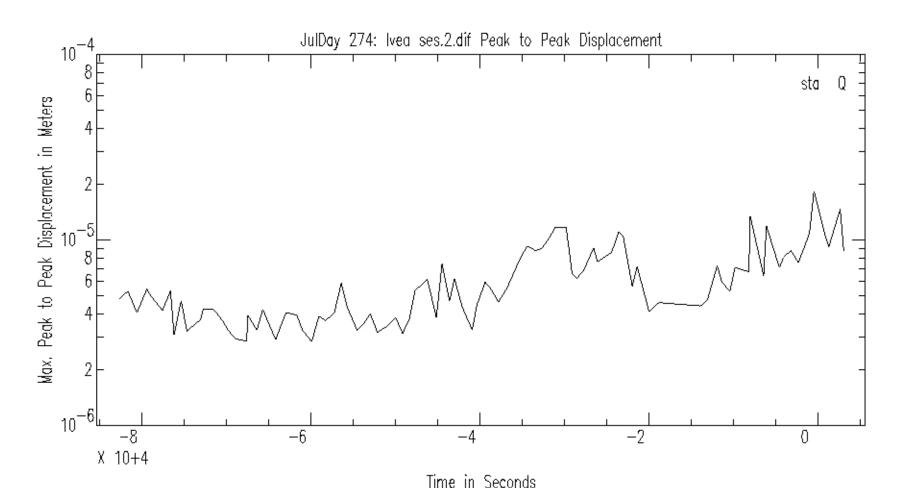


Bandpass: .05 - .2 Hz (Micro_Seismic)

Oct. 1, 1999 "Quiet Data"

Differential Peak -> Peak Displacement

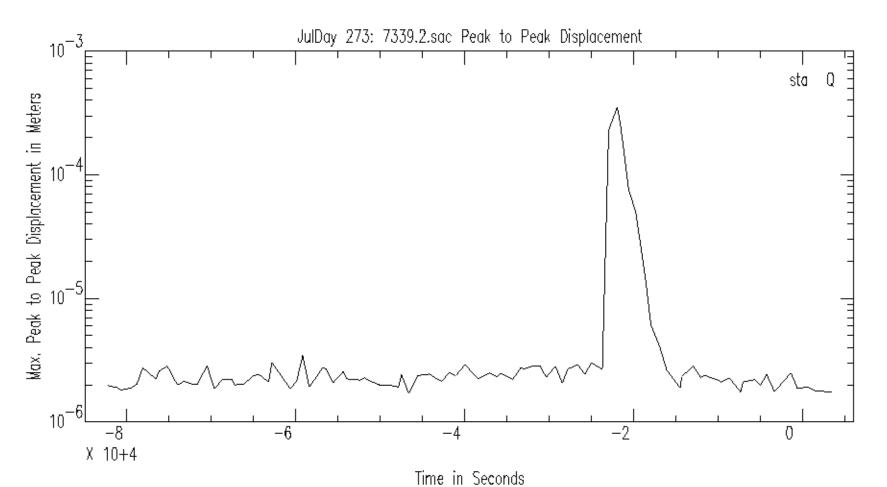
LVEA - SES: North - South Direction



Bandpass .05 - .2 (Micro_Seismic)

Sept. 30, 1999 "Mexico Earthquake"

LVEA North - South Direction

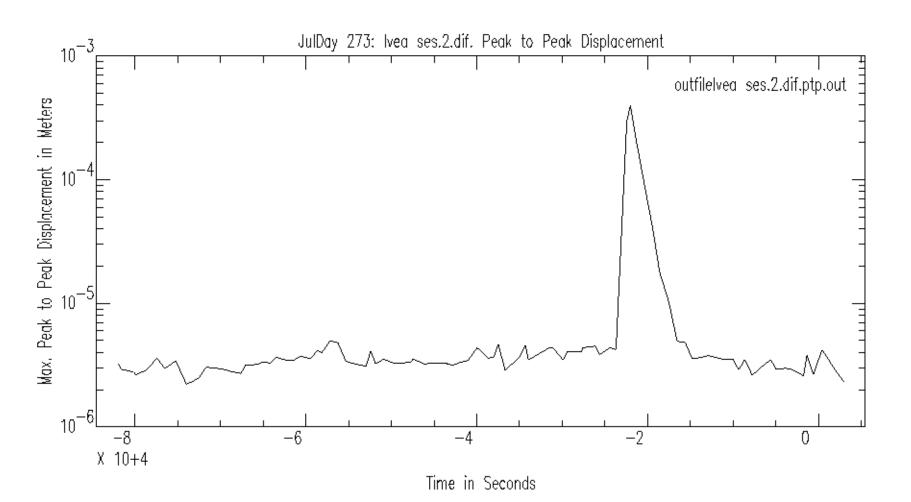


Bandpass: .05 - .2 Hz (Micro_Seismic)

Sept. 30, 1999 "Mexico Earthquake"

Differential Peak -> Peak Displacement

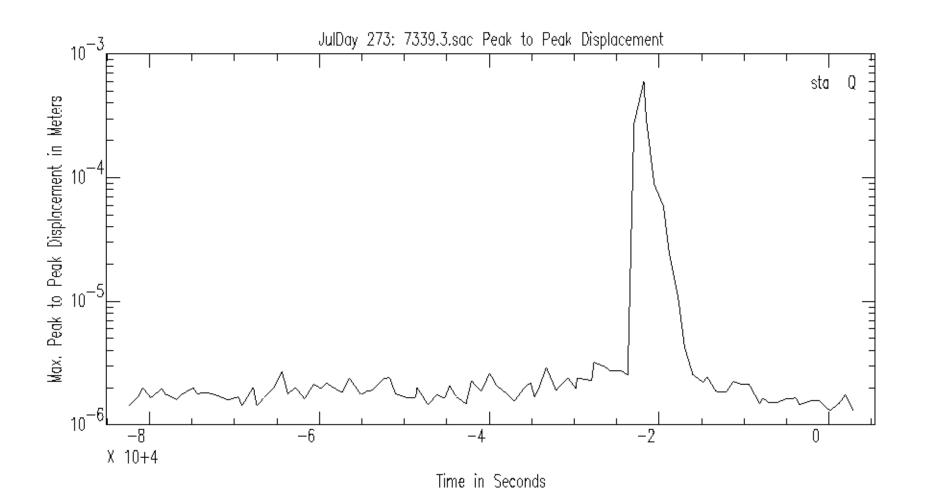
LVEA - SES: North - South Direction



Bandpass .05 - .2 (Micro_Seismic)

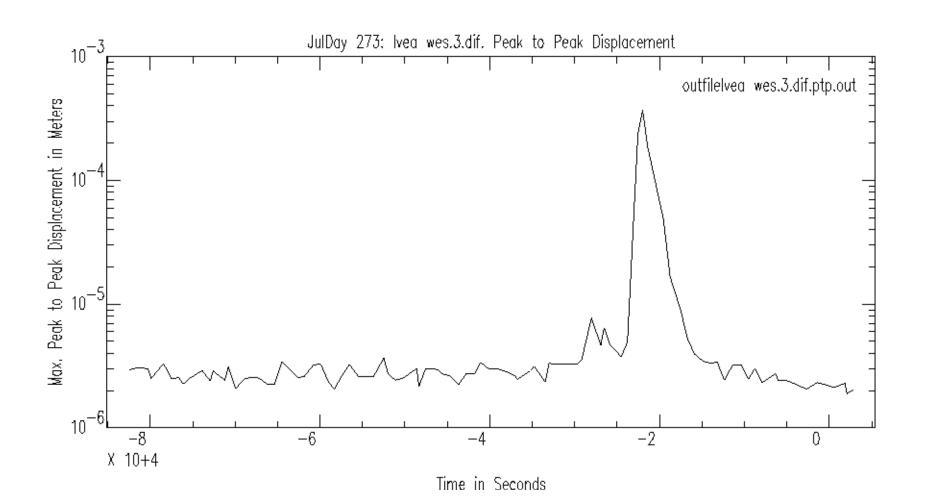
Sept. 30, 1999 "Mexico Earthquake"

LVEA East - West Direction



- ----**r** -----

Bandpass: .05 - .2 Hz (Micro_Seismic)
Sept. 30, 1999 "Mexico Earthquake"
Differential Peak -> Peak Displacement
LVEA - WES: East - West Direction



Also use BBFK analysis to find speed and direction

(see transparency)

