

Status of LIGO

Peter Shawhan

(LIGO Lab / Caltech)

For the LIGO Scientific Collaboration

Gravitational Wave Data Analysis Workshop Kyoto, 17 December 2002

Thanks to Gabriela González, Michael Landry, Gary Sanders, and David Shoemaker

LIGO-G020553-00-M



Detector commissioning progress

All interferometers now operate in power-recycled configuration Substantial improvements in sensitivity

First efforts to extract astrophysics from LIGO data

Performed by members of LSC "upper limit" working groups Began with data from the E7 engineering run (Dec 2001 – Jan 2002)

First science run !

Almost 100 hours of simultaneous observation with all three detectors New sensitivity record for binary inspirals Data analysis is well underway



LSC "Upper Limit" Working Groups

Organized around types of gravitational-wave sources

Burst	(led by Sam Finn and Peter Saulson)
Inspiral	(led by Patrick Brady and Gabriela González)
Continuous-wave	(led by Maria Alessandra Papa and Michael Landry)
Stochastic	(led by Joe Romano and Peter Fritschel)

Each group has members from several LSC institutions

Groups encompass more than one search algorithm Lots of telecons...

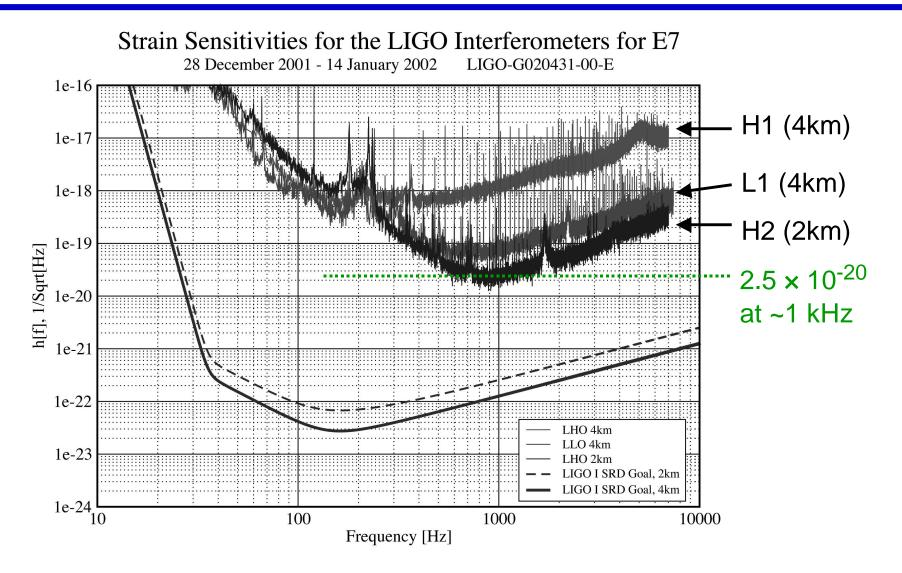
Have become the standard paradigm for LIGO data analysis

Seem to be more permanent than originally planned

It is OK to propose an analysis outside of these groups, but there are advantages to sharing ideas and working closely with others



The E7 Engineering Run 28 December 2001 – 14 January 2002





Data from the E7 Run

Observation time (clean locked data)

- H2 162 hours (38%) Lowest noise, but DAQ/control problems
- L1 265 hours (61%)
- H1 267 hours (62%)
- All 3 93 hours (21%)

GEO and ALLEGRO ran at same time

Some of the data was selected to make a "playground"

Used to tune up analysis procedures and cuts

Data analysis

Working groups made first attempt at a complete scientific analysis

- Produced internal reports
- A good warm-up for scientifically interesting data




The Summer Schedule Setback

The first science run was scheduled for 28 June – 15 July

BUT: On 28 June, a magnitude 7.2 earthquake occurred in China

- ... which shook the mirrors at Hanford
- ... which caused one of the mirror position controllers to start oscillating
- ... which caused the H2 input laser beam to swing wildly
- ... which melted the wire suspending one of the other mirrors



GWDAW, Kyoto, 17 Dec 2002

Peter Shawhan (LIGO/Caltech)

LIGO-G020553-00-M



The First Science Run ("S1")

23 August – 9 September (17 days)

Improvements between E7 and S1

Added power recycling in H1 and L1

H2 laser increased to full power (others still at reduced power)

Implemented "common-mode servo"

Optical lever damping of test mass angular degrees of freedom

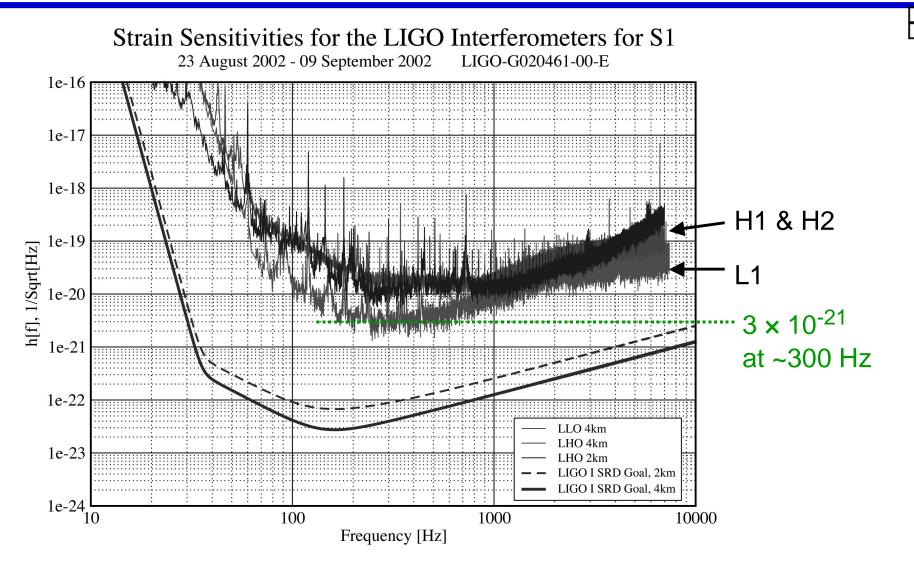
Piezo-Electric Pre-Isolator (PEPI) installed at LLO to suppress seismic noise in 1-10 Hz range

Operators now mark "science mode data" as it is collected etc.

GEO ran at same time (TAMA too, briefly)



Strain Sensitivities During S1





Data from the S1 Run

Observation time (science-mode data)

- L1 170 hours (42%) Still limited by daytime seismic noise
- H1 235 hours (58%)
- H2 298 hours (73%)
- All 3 96 hours (23%)

10% of triple-coincidence data was selected for playground

Has been used by burst and inspiral groups to develop analysis pipelines and to study vetoes

All S1 data is now on disk at Caltech, visible to LDAS and to a DMT (Data Monitoring Tool) machine



Status of S1 Data Analysis

Several search algorithms have been applied to the data

Most run within LDAS

In addition, DMT programs have been used to produce "veto triggers"

Internal reports have been written

Have been made available to LIGO-1 LSC members

Analyses have also been presented via telecon

What's next:

Refine the analyses

Internal review committees

Draft papers

Circulate drafts within LSC during January

Approve papers for publication at March LSC meeting



Commissioning Activities Between S1 and S2

New coil drivers and digital suspension controllers in L1, H2

To match H1

Better filtering in optical lever feedback

Acoustic isolation of PSL tables at LHO

Microseismic feed-forward for H1, H2

Commission additional wavefront sensors (WFS) to stabilize the various alignment degrees of freedom

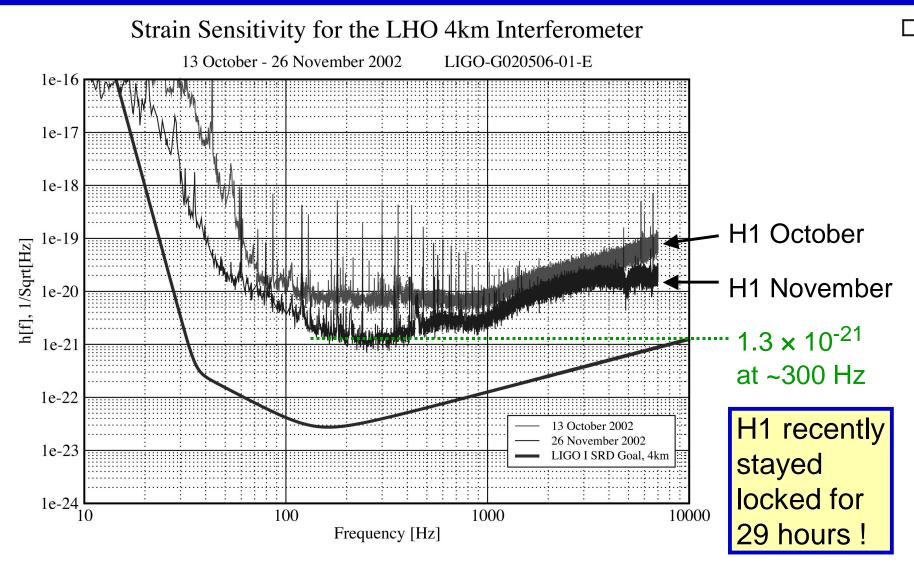
This is challenging

Various upgrades to control hardware, servos, and data acquisition





Sensitivity Improvements Continue





S2 run will be conducted from 14 February to 14 April

Taking steps to try to ensure smooth data collection and scientific value

- Make a coherent run plan
- "Freeze" hardware and software well before the run
- Have a better program of hardware signal injections
- Get "autocalibrator" running at both sites

Have conducted "mini-runs" at each observatory

Focus on tuning DMT monitor programs

E9 Engineering run planned for 24-27 January

Intended as a "dress rehearsal" for S2



Beyond the S2 Run

Commissioning Activities after S2

Install seismic pre-isolation system at LLO

Install PEPI at Hanford

Further upgrades of servo electronics

Reduce RF interference in electronics

Actively stabilize beam pointing

The S3 run

Long run (several months) beginning in Autumn 2003

Goal for the next ~4 years: at least one year (integrated) of simultaneous observing with highly sensitive detectors



Status of Advanced LIGO

Motivation for Advanced LIGO

Take advantage of advances in detector technology and engineering Install completely new detectors at existing observatories Expect to reach at least 10 times as far as initial LIGO

Progress continues on detailed design and R&D

Now prototyping seismic pre-isolation systems using hydraulic and electromagnetic actuators; chosen design to be installed at LLO after S2 Selected "active" in-vacuum seismic isolation system Testing prototype of multiple-pendulum suspension based on GEO600 Working on design of input beam optics Will select laser design in March 2003

Will select between sapphire and silica in May 2003

Technologies being evaluated at test facilities (LASTI, 40-m, Gingin, ...)



Status of Advanced LIGO

Major technical issues

Optical absorption and mechanical losses in test masses Compensation for thermal distortion of optical components Mechanical losses in optical coatings How to damp vibration modes in suspensions without introducing noise RF vs. DC readout

Schedule

Submit proposal to NSF in early 2003 Finalize design in 2005 Begin installation in 2007 Begin science observations in 2009



Summary

Great progress in 2002

Collected scientifically interesting data

Vigorous analysis effort is underway

Commissioning team has continued to get closer to design sensitivity and has improved robustness

Great expectations for 2003

Publication of results from S1 S2 run Publication of results from S2 Begin S3 run