

#### Thoughts on Thermal Compensation and Stable Recycling Cavity Design for Advanced LIGO

Phil Willems

**LIGO Laboratory** 



## Main Points

- Modes in thermally distorted arm cavities
  - » looks pretty good
- "Thermally invariant" stable recycling cavity design
  - » has its drawbacks but the GW sidebands sail through to output unharmed

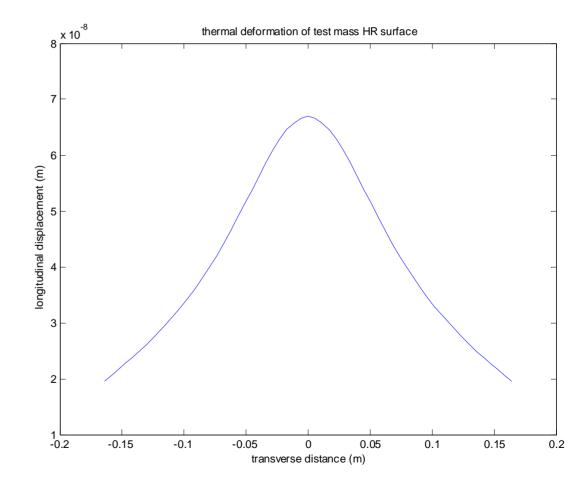


## Arm Cavity Modes

Previously we have assumed a thermal radius of curvature when calculating arn cavity modes.

As the thermal model shows, the surface change is not a pure curvature.

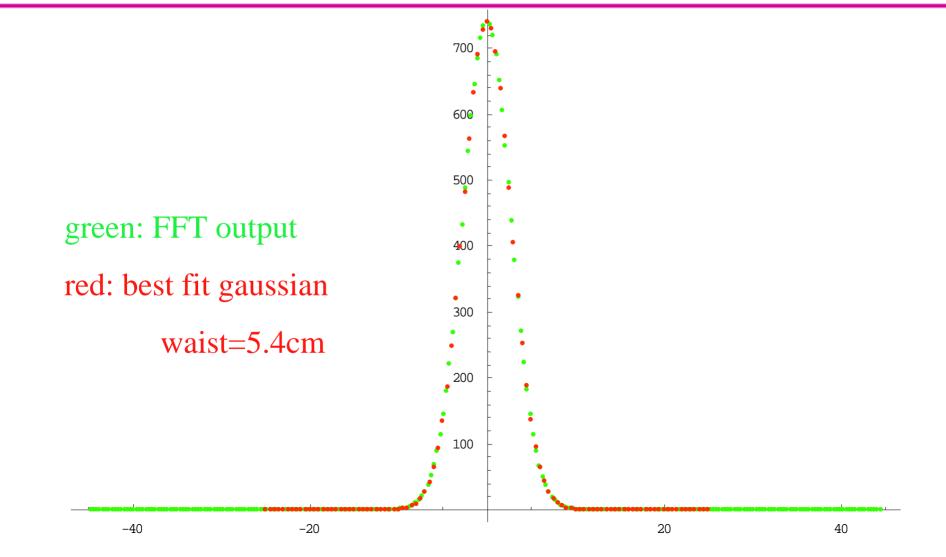
Does this matter?



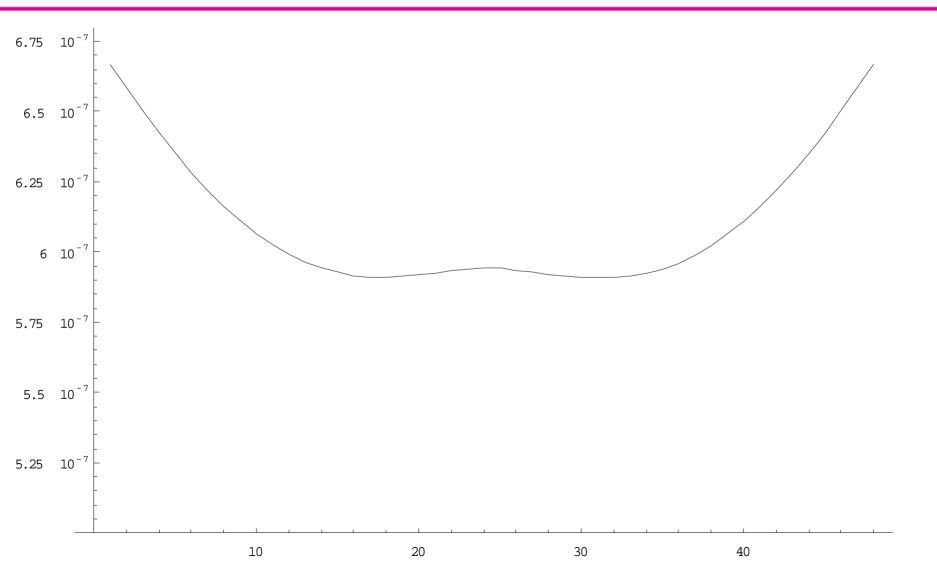
LIGO Laboratory



## Thermally Distorted Arm Mode



# LIGO Deformation of Ring-Compensated Mirror



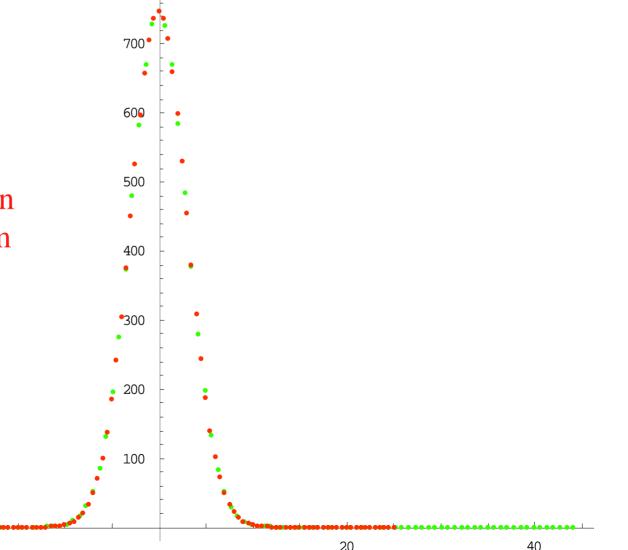


-40

#### Thermally Compensated Arm Mode

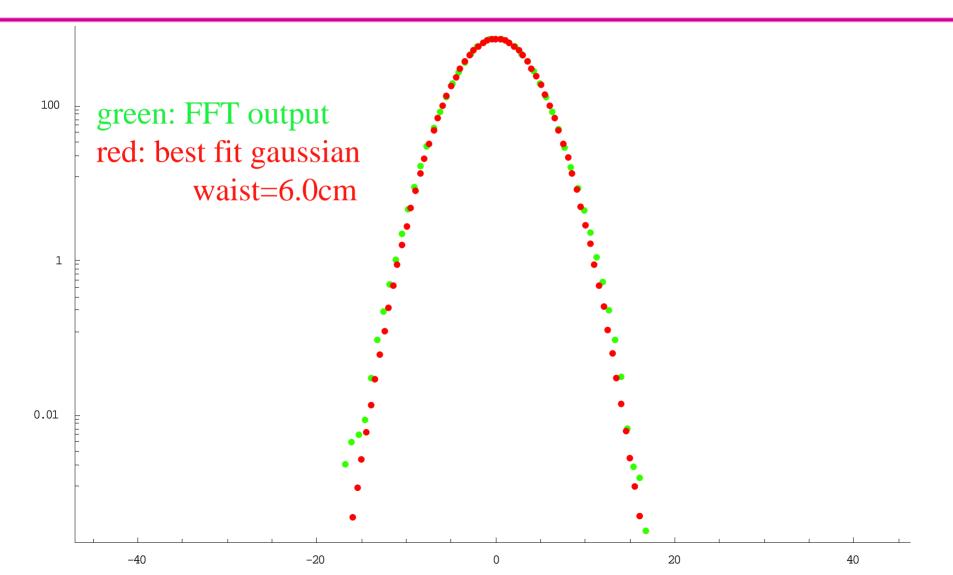
#### green: FFT output red: best fit gaussian waist=6.0cm

-20

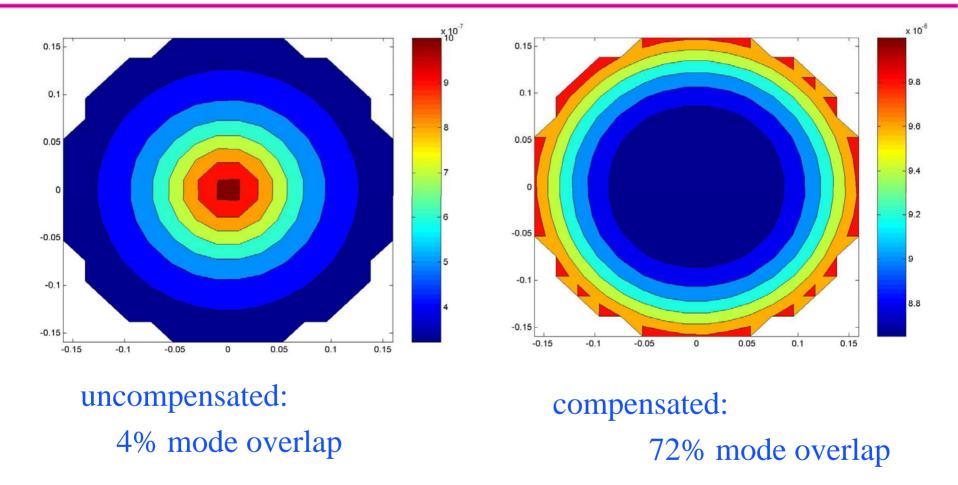




#### **Thermally Compensated Arm Mode**



#### Thermal Lensing in the Substrate

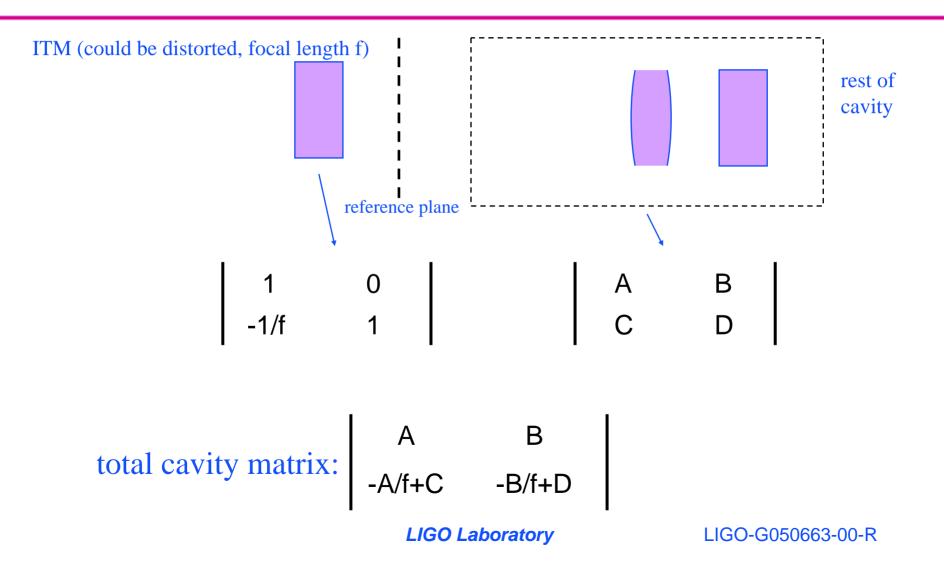


LIGO

**LIGO Laboratory** 

### 'Thermally Invariant' Stable Recycling Cavity

LIGO





## **Cavity Math**

Stability criterion: $\frac{|A-B/f+D|}{2} \le 1$ Waist size at reference plane: $w_{ref} = \sqrt{\frac{\lambda}{\pi}} \frac{\sqrt{|B|}}{\left(1 - \left(\frac{A-B/f+D}{2}\right)^2\right)^{\frac{1}{4}}}$ 

Waist size does not vary with  $f(\frac{dw_{ref}}{df}=0)$  if: A-B/f+D=0

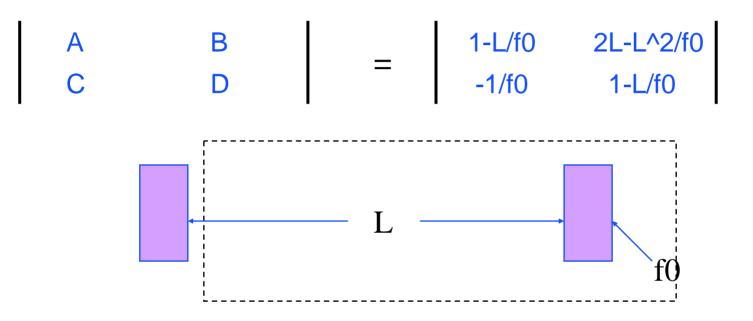
Note: cavity stability is guaranteed by this condition.

Waist size is then 
$$w_{ref} = \sqrt{\frac{\lambda}{\pi}} \sqrt{|B|} = 6cm \rightarrow B = \pm 10629m$$

LIGO Laboratory



## Apply this to a simple cavity...



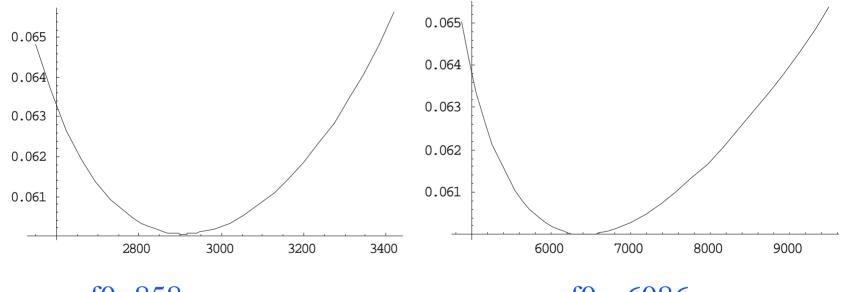
**LIGO Laboratory** 



## Solutions

- For L=8.3m, f0=6.5mm or f0=-6.5mm
  - » Not a good solution.
- For L=4km, two good solutions:
  - » f0=-6,086m, f=3,221m
  - » F0=858m, f=1,452m
- Both of the 4km cavity solutions are stable

# Waist sizes vs. $f_{\text{ITM}}$



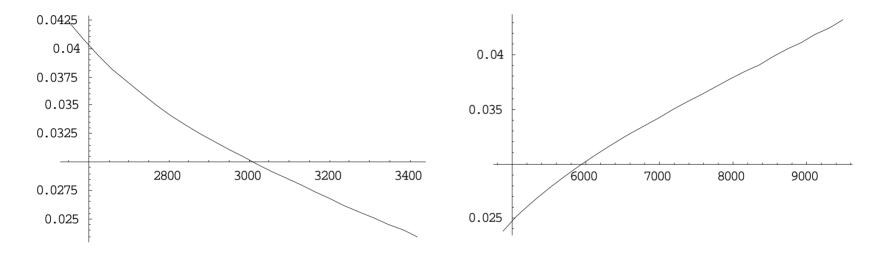
f0=858m

LIGO

f0=-6086m



## The Downside: Spot Size at SRM



f0=858m

f0=-6086m

LIGO Laboratory



## Comments, Future Work

- The idea of overlap integrals, used by Lawrence for unstable recycling cavities, fails for stable cavities.
  Problem is not as bad as naively predicted.
- 4km signal cavity is a drag, but shorter, more complex cavities might work
- Large and rapid variations in output spot size are also a drag, but at least the thermal compensation can move outside the signal cavity
- What if different arms have different heating? Fuller models are needed.