

8 7

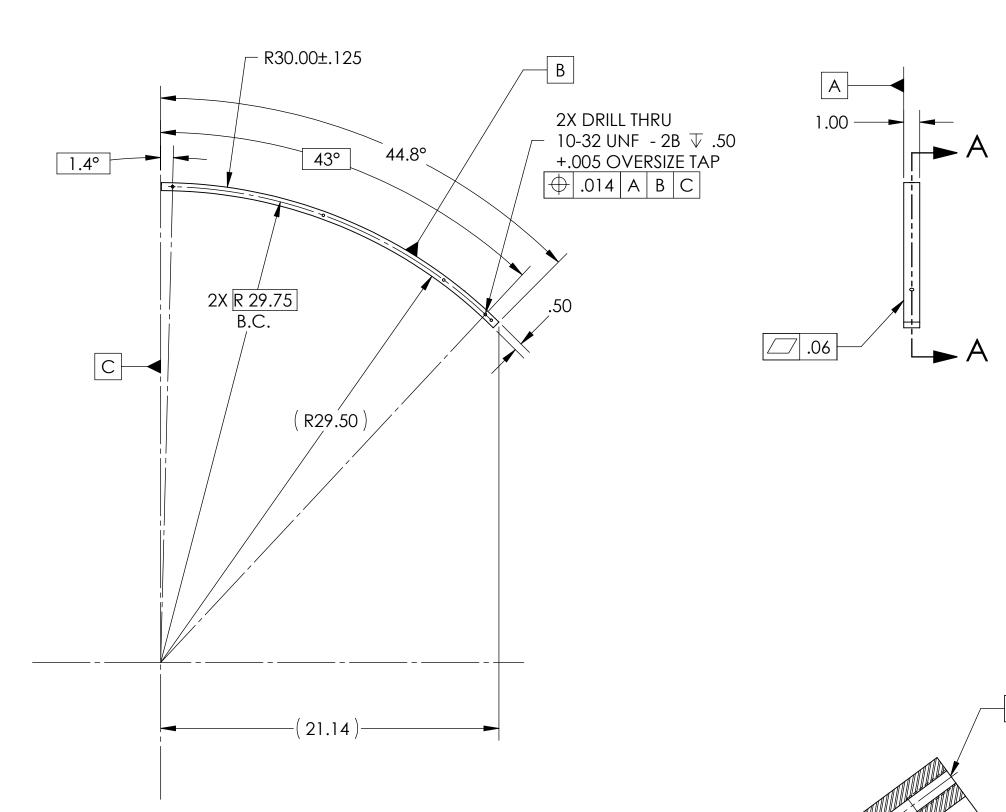
H

G

6. ELECTRO POLISH TO REMOVE .0005 TO .001 PER SIDE.

7. ALL PARTS SHALL BE MANUFACTURED IN ACCORDANCE WITH LIGO SPECIFICATION E0900364.

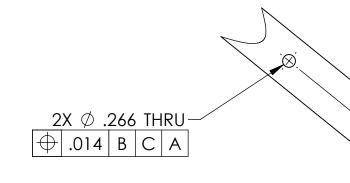
8. ALL MATERIAL IS TO BE VIRGIN MATERIAL (i.e. NO WELD REPAIRS, PLUGS OR RECYCLED MATERIAL). NO REPAIRS SHALL BE MADE UNLESS APPROVED IN ADVANCE, AND IN WRITING, BY LIGO LABORATORY. REFER TO LIGO-E0900364.



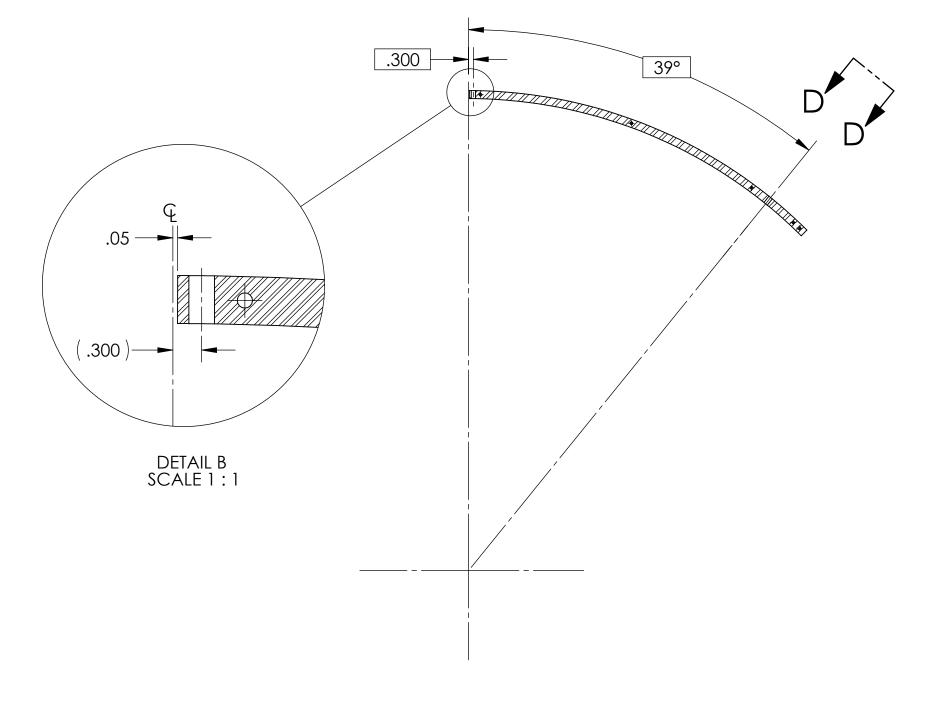


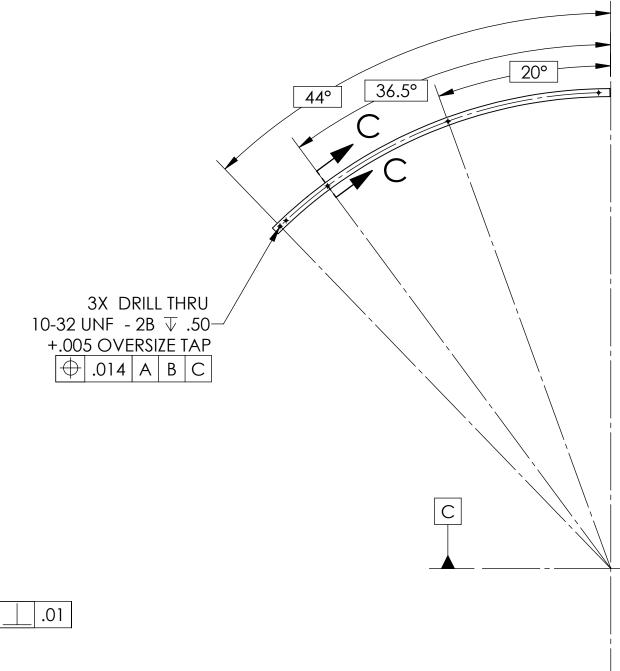
D

6



VIEW D-D SCALE 1 : 2





6 5 <u>4</u> 3

	NOTES AND TOLERANCES: (UNLESS OTHERWISE SPEC	CIFIED)			PART NAME						_
DIMENSIONS ARE IN INCHES	1. INTERPRET DRAWING PER ASME 2. REMOVE ALL SHARP EDGES, .00. ALL EDGES APPROXIMATLEY R.02 F	5015. FOR MACHINED PARTS. ROUND	LIGO CALIFORNIA INSTITUTE OF T MASSACHUSETTS INSTITUTE	OF TECHNOLOGY		INNER	R UPPER RIC	GHT BRACE,	MCA3		A
TOLERANCES:	3. DO NOT SCALE FROM DRAWING 4. ALL MACHINING FLUIDS MUST B	3.	SYSTEM	SUB-SYSTEM	DESIGNER	TQ. NGUYEN	17 JUN 2011 SIZE DWG.	NO.		REV.	-
.XX ± .02 .XXX ± .005	SOLUBLE AND FREE OF SULFUR, SIL		ADVANCED LIGO	AOS	DRAFTER	TQ. NGUYEN	22 JUN 2011		1210	v2	
	MATERIAL	FINISH	NEXT ASSY		CHECKER	m. Smith				VZ	
ANGULAR±0.5°	6061-T6 A	Al 63 µincł	D1002864		APPROVAL	D. COYNE	SCALE: 1:6	PROJECTION:		EET 1 OF 1	-
5	Δ <u>k</u>	4	3			2		1	1		_

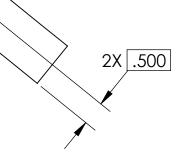
		2		1			
R	EV.	DATE	DCN #	DRAWING TREE #			
N	v 1	22 JUN 2011	E1000822	-			
N	/2	19 JUL 2011	-	-			
	-	-	-	-			

Н

G

Е

D



SECTION A-A