## NOTES CONTINUED:

SCRIBE, ENGRAVE (A VIBRATORY TOOL MAY BE USED), LASER MARK OR MECHANICALLY STAMP (NO INKS OR DYES) DRAWING PART NUMBER, REVISION (AND VARIANT OR "TYPE" IF APPLICABLE) ON NOTED SURFACE OF PART FOLLOWED ON THE NEXT LINE WITH A THREE DIGIT SERIAL NUMBER. SERIAL NUMBERS START AT 001 FOR THE FIRST ARTICLE AND PROCEED CONSECUTIVELY. USE MINIMUM 0.12" HIGH CHARACTERS, UNLESS THE SIZE OF THE PART DICTATES SMALLER CHARACTERS. EXAMPLE: DXXXXXXXX-VY, TYPE-XX, S/N XXX

REV.	DATE	DCN #	DRAWING TREE #					
-	-	-	-					
-	-	-	-					
_	_	_	<del>-</del>					

3

**ENGLISH (IMPERIAL) THREAD** 

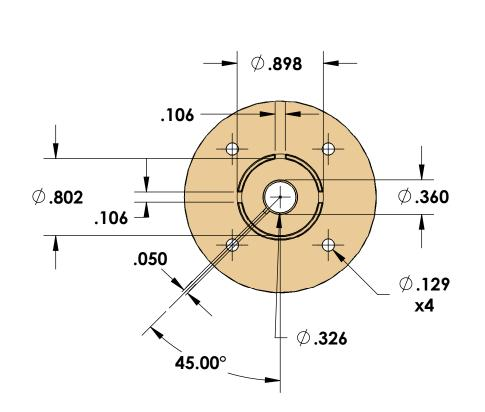
1.035"-40 THREAD (SM1)

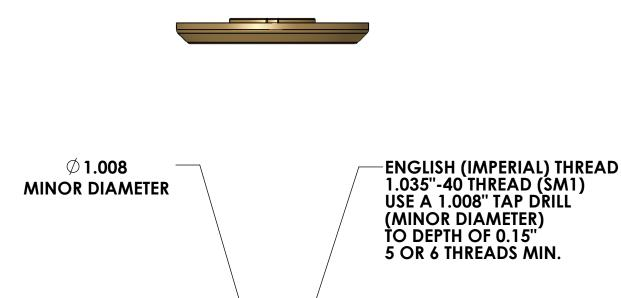
USE A 1.008" TAP DRILL

**5 OR 6 THREADS MIN.** 

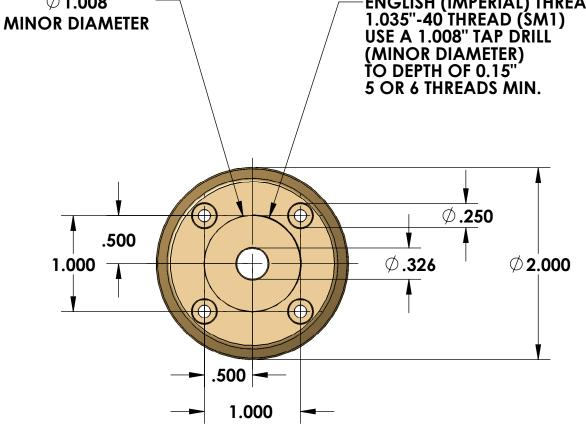
**TO DEPTH OF 0.15"** 

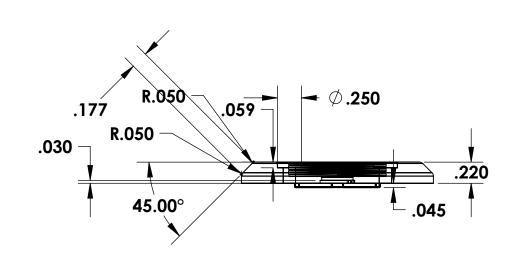
- 6. APPROXIMATE WEIGHT = X.XXX LB.
- 7. MACHINE ALL SURFACES TO REMOVE OXIDES AND MILL FINISH, USE OF ABRASIVE REMOVAL TECHNIQUES IS NOT ALLOWED. REFER TO LIGO-E0900364
- 8. ALL PARTS SHALL BE MANUFACTURED IN ACCORDANCE WITH LIGO SPECIFICATION E0900364.
- 9. ALL HELI-COIL HOLES TO BE PREPARED ACCORDING TO EMHART HELI-COIL PRODUCT CATALOG, HC2000, REV 4
- 10. ALL HELI-COIL INSERTS TO BE INSTALLED BY LIGO PERSONNEL, AFTER DELIVERY OF FINISHED PARTS, USE NITRONIC 60 THREADED INSERTS.
- 11. ALL MATERIAL IS TO BE VIRGIN MATERIAL (i.e. NO WELD REPAIRS, PLUGS OR RECYCLED MATERIAL). NO REPAIRS SHALL BE MADE UNLESS APPROVED IN ADVANCE, AND IN WRITING, BY LIGO LABORATORY. REFER TO LIGO-E0900364.
- 12. SURFACE FINISH TO BE AS-PROCESSED FROM MILL/SUPPLIER, FREE FROM SCRATCHES OR GOUGES.
- 13. PART WILL BE PORCELAIN COATED PER LIGO SPECIFICATION E1000083 AFTER FABRICATION. THE INDICATED HOLES WILL BE MASKED PRIOR TO PORCELAIN COATING TO APPROXIMATELY 2.5-3X HOLE DIAMETER CENTERED ON BOTH SIDES OF THE HOLE.
- 14. DIMENSIONS APPLY BEFORE PORCELAIN COATING UNLESS SPECIFIED.
- 15. BEND RADIUS: UNLESS OTHERWISE NOTED, THE BEND RADIUS SHOULD BE THE MINIMUM REQUIRED TO FORM WITHOUT CRACKING OR REQUIRING ADDITIONAL WORK WHEN FORMING. IN PARTICULAR IF SHEET METAL IS TO BE PORCELAIN COATED, THE BEND RADIUS SHALL BE A MINIMUM OF .12" OUTSIDE RADIUS OF BEND UNLESS OTHERWISE NOTED.

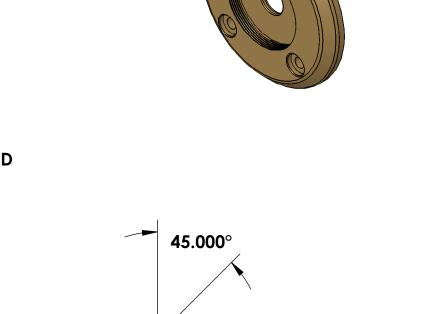


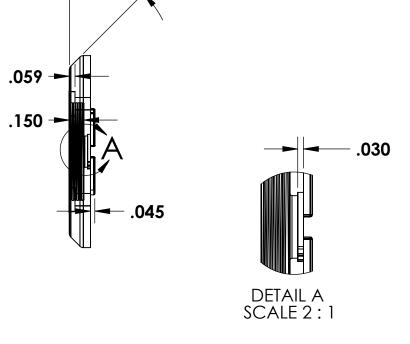


5









	NOTES AND TOLERANCES: (UNLESS OTHERWISE SPECIFIED)			2//// CALIFORNIA INSTITUTE OF TECHNOLOGY F									
Α	DIMENSIONS ARE IN INCHES	1. INTERPRET DRAWING PER ASME Y14.5-1994. 2. REMOVE ALL SHARP EDGES, .005015. FOR MACHI	LIGO CALIFORNIA INSTITUTE OF TECHNOLOGY MASSACHUSETTS INSTITUTE OF TECHNOLOGY		LSC ENCLOSURE - PHOTO						HOOD		
	TOLERANCES:	ALL EDGES APPROXIMATLEY R.02 FOR SHEET METAL P 3. DO NOT SCALE FROM DRAWING.		SYSTEM	SUB-SYSTEM	DESIGNER	R. ABBOTT	SEP/13/2011 SIZ	E DWG. N	10.		REV	٧.
	.XX ± .XXX ±	4. ALL MACHINING FLUIDS MUST BE FULLY SYNTHETIC, SOLUBLE AND FREE OF SULFUR, SILICONE, AND CHLO			ISC	DRAFTER	E.BROWN	SEP/13/2011	•	D11	0117	R V	4
	4.1.Q.III. 4.D	MATERIAL	FINISH	NEXT ASSY		CHECKER					0117	<b>9</b>	
A	NGULAR±°	Material <not specified=""></not>	μinch			APPROVAL		SC	ALE: 1:1	PROJECTION:		SHEET 1 OF 1	1

4