TES	CONTINU	IFD.

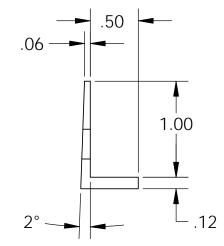
Ηİ

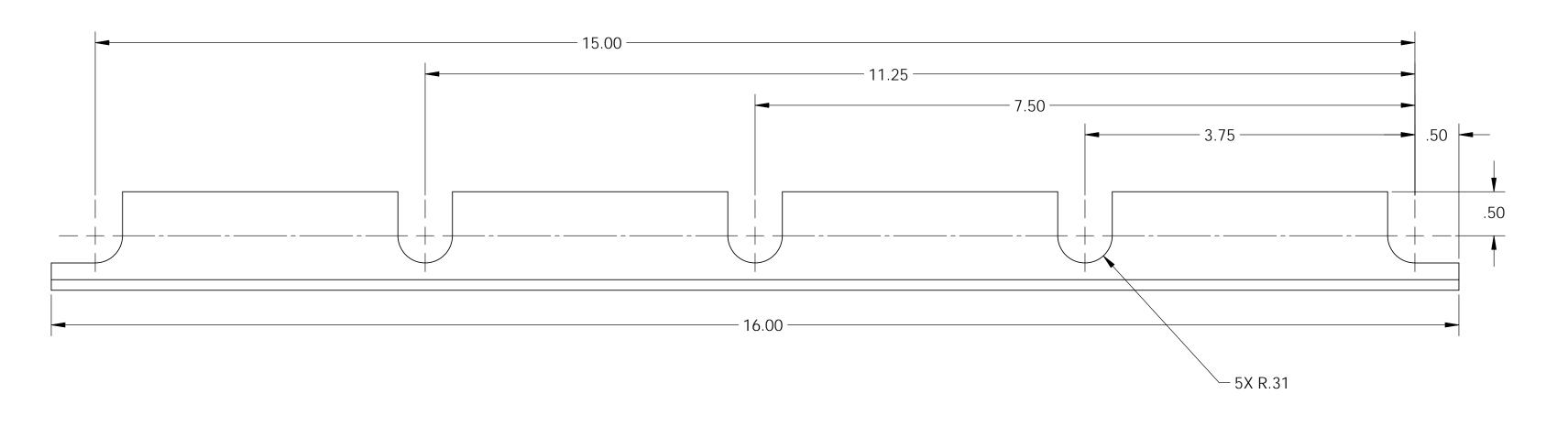
G

NOTES CONTINUED: NOTES CONTINUED: SCRIBE, ENGRAVE (A VIBRATORY TOOL MAY BE USED), LASER MARK OR MECHANICALLY STAMP (NO INKS OR DYES) DRAWING PART NUMBER, REVISION (AND VARIANT OR "TYPE" IF APPLICABLE) ON NOTED SURFACE OF PART FOLLOWED ON THE NEXT LINE WITH A THREE DIGIT SERIAL NUMBER. SERIAL NUMBERS START AT 001 FOR THE FIRST ARTICLE AND PROCEED CONSECUTIVELY. USE MINIMUM 0.12" HIGH CHARACTERS, UNLESS THE SIZE OF THE PART DICTATES SMALLER CHARACTERS. EXAMPLE: DXXXXXX-VY, TYPE-XX, S/N XXX

8

- 6. APPROXIMATE WEIGHT = 0.214 LB.
- 7. MACHINE ALL SURFACES TO REMOVE OXIDES AND MILL FINISH, USE OF ABRASIVE REMOVAL TECHNIQUES IS NOT ALLOWED. REFER TO LIGO-E0900364
- 8. ALL PARTS SHALL BE MANUFACTURED IN ACCORDANCE WITH LIGO SPECIFICATION E0900364.
- 9. ALL MATERIAL IS TO BE VIRGIN MATERIAL (i.e. NO WELD REPAIRS, PLUGS OR RECYCLED MATERIAL). NO REPAIRS SHALL BE MADE UNLESS APPROVED IN ADVANCE, AND IN WRITING, BY LIGO LABORATORY. REFER TO LIGO-E0900364.






7 <u>5</u> <u>4</u> 3



Π



	NOTES AND TOLERANCES: (UNLESS OTHERWISE SPECIFIED)				TEOLINI
DIMENSIONS ARE IN INCHES	1. INTERPRET DRAWING PER ASME Y14.5-1994 2. REMOVE ALL SHARP EDGES, .005015. FOR ALL EDGES APPROXIMATLEY R.02 FOR SHEET	LIGO CALIFORNIA INSTITUTE OF TECH MASSACHUSETTS INSTITUTE OF T			
FOLERANCES: XX ± .01 XXX ± .005	 3. DO NOT SCALE FROM DRAWING. 4. ALL MACHINING FLUIDS MUST BE FULLY SY SOLUBLE AND FREE OF SULFUR, SILICONE, AN 	ADVANCED LIGO	SUB		
	MATERIAL	FINISH		NEXT ASSY	
ANGULAR± 0.5°	6061-T6 AI	63	µinch		
5	♠	4		3	

6

	2		1
REV. DATE		DCN #	DRAWING TREE #
V1	10 NOV 2011	E1200394	-
-	-	-	-
-	-	-	-

D

Nology Echnology	FRONT AND BACK SLEEVE WEDGE, OUTER							A		
JB-SYSTEM	DESIGNER	K. BUCKLAND	10 NOV 2011	SIZE	DWG. NO) .			REV.	
SUS	DRAFTER	K. BUCKLAND	10 NOV 2011	ם		D11()2186		v1	
	CHECKER							,	VI	
	APPROVAL			SCAL	E: 1:1	PROJECTION:		SHEET	1 OF 1	1
		2					1			-